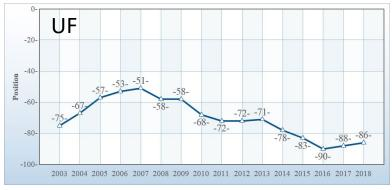
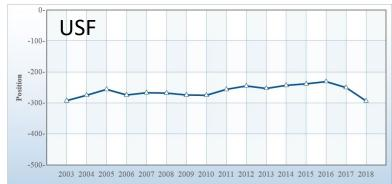
## Source: Academic Ranking of World Universities http://www.shanghairanking.com/







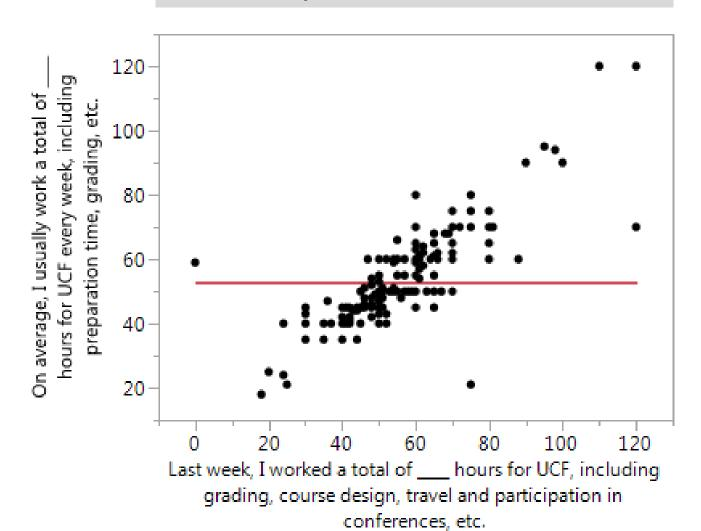




## Student: faculty ratios

FAMU FAU FGCU FIU FPU	16 24 22 27 18	FSU NCF UCF UF UNF UNF	22 10 30 19 18 23	UCF's 30:1 ratio is tied with Southern New Hampshire University for next-to-last place, according to the Open Education Database
		USF	23	

## Most faculty work far more than 40 hrs/week



Fit Mean					
Fit Mean	Fit Mean				
Mean	52.66807				
Std Dev [RMSE]	13.26121				

0.859597

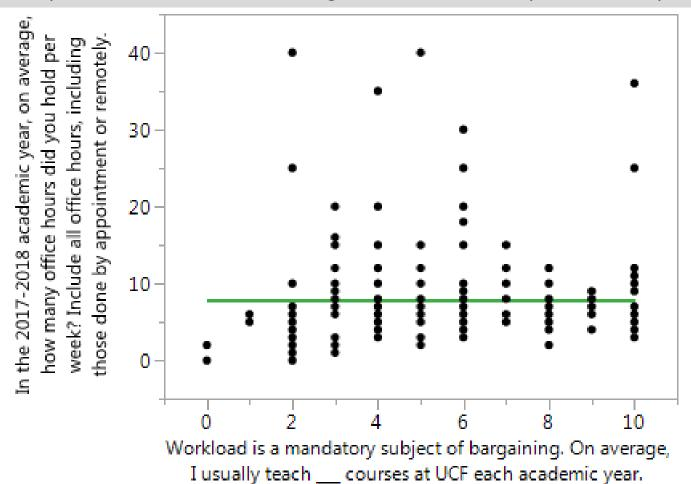
41678.78

Std Error

SSE

On average, faculty on a 9 month contract perform 6 weeks of "free" work (beyond the 40 hrs. expected) for UCF

## Faculty hold lots of office hours, regardless of how many courses they teach.



Fit Mean				
Fit Mean				
Mean	7.716157			
Std Dev [RMSE]	6.095206			
Std Error	0.402783			
SSE	8470.55			

0 20 40 60 80 100

But students only come to office hours 25% of the time, on average.

Quantiles					
100.0%	maximum	100			
99.5%		100			
97.5%		98			
90.0%		80			
75.0%	quartile	50			
50.0%	median	25			
25.0%	quartile	10			
10.0%		3			
2.5%		0			
0.5%		0			
0.0%	minimum	0			

